




SYLVAN BOATS 07

MERCU

BYLVAN

150

S	PRO SPORT	07	
LN	ADVENTURER	09	
Щ	EXPEDITION SPORT	11	
2	VIPER	13	
5	EXPLORER	15	
	SELECT, SPORT TROLLER & SUPER SNAPPER	17	
	STRIKER, ALASKAN,	10	
	SEA BREEZE	18	
	JONS	19	



FOR ALL AGES.

Fishing is often thought of as a solitary pastime. Where's the fun in that? Whether it's your daughter, your father, your brothers or your best buddies, fishing is something to be shared. And the best way to do that is with a fishing boat from the company that's been building them for more than 50 years. Sylvan Marine. Our boats are designed for serious anglers and their families. Our unique raked-back bow provides spacious casting platforms, while our exclusive gull wing hull is designed for exhilarating performance. Multiple livewells, rod storage and bass seats work together with convertible seating and cool looks to create a boat that will keep your whole family happy. And, since it's from Sylvan, you can depend on it for years. So round up the troops and load up the boat. It's time to get serious about the fun of fishing.

CONSTRUCTION Sylvan boats 07

Α

1700 Expedition

BUILDING A BETTER BOAT.

It's simple. Sylvan fishing boats operate better because they're built better. Take a moment to check out the quality construction that goes into every one of our fishing boats. You'll see that at each step along the way, we take extra measures to ensure that our boats do more than simply meet your needs — but blow your expectations right out of the water.



A CARPET

Our premium grade, 100% UV stabilized marine carpet will last for years to come and is backed by a 5-year warranty.

B XL PLYWOOD FLOORS

With a lifetime warranty, you can count on the specially treated floor to hold its strength and never warp or rot.

C URETHANE FOAM


When you walk on a Sylvan boat, you can feel the solid strength and support of the floor. That's because we fill every cavity with gasoline-resistant urethane foam to eliminate water pockets and give the boat more buoyancy and a quieter ride.

D ADVANCED INTEGRATED RIB SYSTEM

The hull design on many of our boats features a .125 gauge one-piece bottom with .125 gauge hand-fitted ribs on 10" centers, for superior lateral strength. Combine this with the longitudinal strength of five keels, and you get superior impact resistance and better lift, handling and bottom support.

E 5-KEEL CONSTRUCTION

Many of our boats feature five external keels, for the best stability and handling you'll find anywhere. The keels also offer greater protection from underwater objects, as well as from the wear and tear of launching and trailering your boat.



ZVA

Е

Spor


THE GULL WING HULL Our exclusive hull design keeps the bow down as you accelerate, getting you on plane faster with superior control.



WARRANTY



Sylvan warrants each new aluminum hull for a period of ten (10) years, lifetime warranty on all riveted seams. A copy of the Sylvan Limited Warranty is attached to each new Sylvan boat, or may be obtained from any dealer or the Sylvan factory.



ADVANCED INTEGRATED RIB SYSTEM

MRS

The choice is clear! Our exclusive Advanced Integrated Rib System utilizes hand-fitted, hat-shaped ribs for superior longitudinal strength and rigidity that simply outperforms our competitors' double-plated aluminum.






KEEPING FOUL WEATHER OUTSIDE, WHERE IT BELONGS.

Thanks to our fisherman's top you can fish comfortably, even when it's raining out. In addition, our complete curtain packages help you get out earlier in the spring and stay out later in the fall — keeping you warm in cooler temperatures. The top comes with a boot for easy storage, and the bow and mooring covers protect your boat from water and debris.



FISHERMAN'S TOP WITH AFT AND SIDE CURTAINS AND BOW COVE

MOORING COVER



FLOW RITE LIVEWELL SYSTEM

This state-of-the-art livewell design helps ensure you get your catch home safely. To begin with, a fill pump draws in water, circulating it at the bottom of the tank, while an air hole in the top of the fill pipe allows air to mix with the water. In addition, a separate recirculating pump works in a continuous loop to keep aerated water moving in the livewell — even when you're refueling or drifting through stagnant waters. The livewell is easy to clean, thanks to a drain system that runs through the transom, not the floor.







the down position as shown, it's perfect for fishing. Flip it up to add roomy and comfortable seating.

DRIVER'S CONSOLE. The sporty driver's console features easy-to-read gauges, an AM/FM stereo with aux-iliary port for an Mp3 Player and a tilt steering wheel.

WALK-IN-BOW. The walk-through windshield leads to a spacious bow with cushioned seating for greater versatility. LIVEWELLS. The Pro Sport boasts generous livewells. The 1900, shown here, has a bow and a stern livewell plus

a bait bucket.

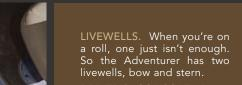
SPLIT PERSONALITY

Who says you can't please everyone? The Pro Sport is designed for serious fishing with large platforms, rod storage, fishing seats and livewells. But, a few quick changes and it's the ideal cruising boat, too. Flip up the rear convert-a-seat, and add the optional ski tow and you're ready for a day of fun for the whole family. Now that's versatility.

PRO SPORT SPECIFICATIONS	^{LENGTH}	BEAM	DEPTH	INTERIOR DEPTH	TRANSON.	TRANSON	DRY WEIGHT	MAXIMUN	ద్ కిక	MAXIMI	FUEL CAP.	BOTTOM BAUGE	SIDE GAUGE	RIB GAUGE
1900 DC	18'10"	96"	38"	27 "	96"	XLS	1,450	8	1,750	175	40	.125	.086	.125
1700 DC	17'1"	91"	35"	25"	90"	LS	1,220	5	1,350	135	31	.100	.086	.100
1600 DC	16'6"	88"	35"	25"	85"	LS	1,080	5	1,300	90	24	.080.	.076	.080.







DRIVER'S CONSOLE. Large gauges, attractive bezels and a comfortable helm seat make the console stand out.


SNAP-IN CARPET. Snap-in carpet installs easily over the vinyl flooring, adding value and versatility.

ROD STORAGE. In-floor rod storage offers the ultimate protection. There's also port rod storage, along with plenty of spaces to stow your gear.



FULLY LOADED

When it comes to fishing, there are those who dabble in it. Then there are the diehards. The Adventurer is built for the latter. Serious anglers thrill at the sight of this jewel that is made to bring in the big haul. Just take a look at these features — three bass seats, multiple storage areas for rods and gear, bow and stern livewells … the list goes on and on. Come on, the fish are waiting.



All boats using OBs greater than 125 H.P. should have dual or hydraulic steering.





800 DC




WALK-IN BOW WITH CUSHIONS. Shown in the open position, the walk-in bow now provides roomy seating with cushions.

IN-FLOOR ROD STORAGE. There's a lot of storage onboard including this deluxe in-floor rod storage for added security.

DOUBLE THREAT

Here's a boat that does double duty as a serious fishing boat and the family cruiser. All at a great value. It's made for fishing with three bass seats and dual livewells. But there's still room for the family with convertible rear and bow seating. Add the optional ski tow and swim platform to really make it the boat of everyone's dreams.



All boats using OBs greater than 125 H.P. should have dual or hydraulic steering.









TROLLING MOTOR PANEL. Gain control with a bow panel that includes the volt motor plug with battery gauge, main motor trim switch, livewell controls and light switches. DRIVER'S CONSOLE. Get

controls and light switches. TACH DRIVER'S CONSOLE. Get comp points for style with custommolded silver metallic dash tackle and a custom steering wheel.

LIVEWELL. The stern holds a huge 39-gallon aerated livewell with remote control drain and a removable bait bucket.

TACKLE TRAY. Nothing compares to the convenience of this recessed three-tray tackle box in the bow.

SMOOTH OPERATOR

Even in rough water and windy conditions it's smooth sailing with the Viper series. These fiberglass beauties combine rugged dependability with high performance, creating a boat that will cut across the water for years to come. Center in-floor rod storage, dual livewells, built-in tackle trays and a large bow casting platform leaves no doubt that this is a boat designed for serious fishing. Of course its cool looks certainly don't hurt.



All boats using OBs greater than 125 H.P. should have dual or hydraulic steering.







gallon livewell gives you enough room for a tournament-worthy day of fishing.

DRIVER'S CONSOLE. The driver's console has a sporty look and easy-to-read gaug-es. You can also choose a dual console model.

BOW LIVEWELL. The 30 STERN LIVEWELL. The 1700 models have an additional

SMART MOVE

You've finally found it ... a full-featured fishing boat that won't sink your budget. The Explorer has everything you need — large platforms, bass seats, large livewells, storage to spare and options including snap-in carpet and an AM/FM radio. What's more, the Explorer delivers the same quality construction and lasting durability as our top-of-theline models. So what are you waiting for? It's the smart move.

EXPLORER SPECIFICATIONS	LENGTH	BEAM	DEPTH	INTERIOR DEPTUOR	TRANSOM	TRANSON.	DRY WEIGHT	MAXIMIN	MAXIMUM CAP, LACUM	MAXIMI	FUEL CAPA	BOTTOM GAUGE	SIDE GAUGE	RIB GAUGE
1700 DC	17'1"	91"	33"	23"	90"	LS	1,130	5	1,350	135	31	.100	.086	.080
1700 SC	17'1"	91"	33"	23"	90"	LS	1,100	5	1,350	135	31	.100	.086	.080
1600 DC	16'2"	82"	33"	21"	77"	LS	880	5	1,275	75	24	.080.	.070	.080.
1600 SC	16'2"	82"	33"	21"	77"	LS	850	5	1,275	75	24	.080.	.070	.080



SELECT

SPORT TROLLER

SUPER SNAPPER





SPORT TROLLER ROD STORAGE. The built-in rod storage keeps all your gear organized and safely stowed away.

CASTING ROOM. There's plenty of elbow room so everyone can find the perfect position for casting. LIVEWELL. There's room for a whole day's worth of fishing in the port side livewell.


BACK TO BASICS

Reliable and well-built with large, aerated livewells and secure rod storage, it hardly seems fair to label these as utility boats. The Sport Troller offers special features such as plush seats, three seat bases and a lockable glove box. Both models have marine-grade carpet with a five-year warranty. And, with Sylvan's 10-year warranty on the aluminum hull, you'll be making the most of this basic boat for a long time.

SELECT SPORT TROLLER SUPER SNAPPER SPECIFICATIONS	1	BEAM	DEPTH	INTERIOR DEPTH	TRANSON WIDTH	TRANSOM HEIGHT	DRY WEIGHT	PERSONUM	MAXIMUN CAP LBS	MAXIM	FUEL CAPACIT	BOTTOM GAUGE	SIDE GAUGE	RIB GAUGE
1600 SELECT SC	16'0"	81"	33"	25"	74"	LS	725	5	1,250	60	N/A	.080.	.064	.080.
1600 SELECT	16'0"	81"	33"	25"	74"	LS	700	5	1,250	60	N/A	.080	.064	.080.
1600 SPRT	16'10"	69"	33"	22"	59"	LS	555	5	1,100	40	N/A	.064	.060	.064
1400 SPRT	14'5"	67"	30"	19"	59"	LS/SS	475	4	975	25	N/A	.064	.060	.064
1600 SUPSNP	16'5"	70"	31"	22"	63"	LS	460	5	1,100	40	N/A	.064	.060	.064
1400 SUPSNP	14'2"	68"	30"	22"	60"	LS/SS	395	4	1,000	35	N/A	.064	.060	.064

All boats using OBs greater than 125 H.P. should have dual or hydraulic steering

UTILITIES Sylvan boats 07



500 ALASKAN DELUXE

STRIKER, ALASKAN & SEA BREEZE

PURE AND SIMPLE

Fishing purists will appreciate the rugged reliability of our Striker, Alaskan and Sea Breeze models. Each comes with a 10-year warranty on the aluminum hull, as well as the added safety of a non-skid interior. It's no-frills fishing at its finest.

	LENGTH	A A	Ŀ,	INTERIOR DEPTH	TRANSOM WIDTLOM	TRANSOM HEIGHT	DRY WEIGHT	PERCONUM	MAXIMUM CAP. LBS	MAXIMUN	BOTTOM GAUGE		GE
STRIKER	LEN	BEAM	DEPTH	INT DEP	NID NID	TR HEIC	DR) LBS	PERC	MA CAP.	MAX	BOY	SIDE GAUGE	RIB GAUGE
1500 TL	15'5"	72"	32"	32"	61"	LS	290	4	1,100	25	.070	.060	.064
ALASKAN													
15/15 DLX	14'11"	68"	27"	21"	59"	LS/SS	270	4	850	35	.064	.060	.064
13 DLX	12'11"	66"	26"	20"	56"	LS/SS	225	4	700	25	.064	.060	.064
12/12 DLX	11'11"	63"	24"	19"	56"	LS/SS	185	3	700	15	.064	.060	.064
SEA BREEZE													
1400	13'10"	58"	20"	20"	50"	SS	130	4	700	15	.050	.050	.050
1200	11'9"	56"	20"	20"	50"	SS	112	3	600	10	.050	.050	.050



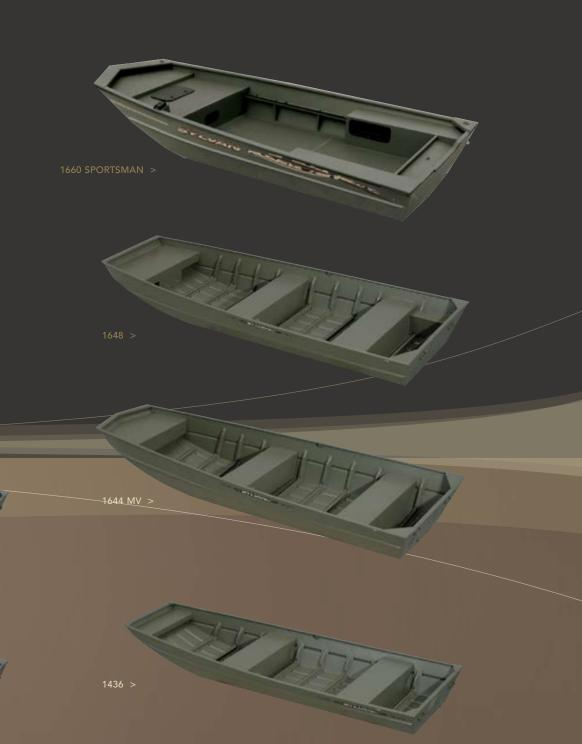
JONS

When it's all about simplicity, get a boat you can trust with rugged Jon boats from Sylvan. Ranging from 10' to 18', you can count on them for years to come.

SPORTSMAN	^{LENGTH}	BEAM	DEPTH	INTERIOR DEPTH	TRANSON	TRANSOM HEIGHT	DRY WEIGHT	MAXIMUNA	MAXIMUM CAP. LBC	MAXIMI.	BOTTOM H.P. GAUGE	sıb _E GAU _{GE}
1860	18'0"	86"	23"	21"	88"	LS	700		1,400	80	.100	.100
1660	16'0"	86"	23"	21"	88"	LS	640	6	1,350	65	.100	.100

\sim	к ι		\sim	<u>۸</u> –
O	N	в	O	AT

1648	16'0"	72"	22"	22"	71"	LS/SS	295	4	900	35	.072	.072
1644 MV	16'0"	63"	22"	22"	68"	LS	300	4	900	35	.072	.072
1448	14'0"	72"	22"	22"	71"	LS/SS	260	3	900	25	.072	.072
1436	14'0"	57"	18"	18"	56"	SS	185	3	650	20	.064	.064
1432	14'0"	51"	16"	16"	50"	SS	140	2	390		.050	.050
1232	12'0"	51"	16"	16"	50"	SS	120	2	390	6	.050	.050
1032	10'0"	51"	16"	16"	50"	SS	100	2	290	3	.050	.050





STANDARDS & OPTIONSSYLVAN BOATS 07

		100	1 20	1 20	1.0	100	~~~~~~~~~~~~~~~~~~~~~~~~~~~~~~~~~~~~~~~	/ [°] [°]	, 'S	200	205	~~ <u>~</u>	
COLORS													
Black	S	S	S								_	S	S
Blue	_	_	_	S	S	S	S	—	_	_	_	S	S
Champagne												S	S
Charcoal	_	_	_	_	_	_	_	_	_	_	_	_	_
Gray													
Sandstone	_	_	_	_	_	S	S	S	S	S	S	_	_
Burgundy	_											S	S
Red	_	_	_	_	_	_	_	_	_	_	_	S	S
HULL													
Aluminum Hull	_	_	_	_	_	_	_	_	_	_	_	_	_
Gull Wing Hull	S	S	S	S	S	S	S	S	S	S	S		
Semi-V Hull	_	_	_	_	_	_	_	_	_	_	_	_	_
Keels	(5)	(5)	(5)	(5)	(5)	(5)	(5)	(5)	(5)	(3)	(3)		
FLOOR/CARPET													
Treated Floor w/Lifetime Warranty	S	S	S	S	S	S	S	S	S	S	S		
5-Year Carpet Warranty	S	S	S	S	S	S	S	S	S	S	S	S	S
Vinyl Floor Covering	S	S	S	S	S	S	S	S	S	S	S	_	_
Snap-In Carpet	S	S	S	S	S	S	S	0	0	0	0	0	_
WINDSHIELD													
Curved Walk-Through Windshield	S	S	S	S	S	S	S	S	_	S	_	S	S
Windscreen	_	_	_	_	_	_	_	_	0	_	0	_	_
CONSOLE/DASH									Ŭ		Ū		
Tachometer	S	S	S	S	S	S	S	S	S	S	S	S	S
Speedometer	S	S	S	S	S	S	S	S	S	S	S	S	S
Volt Meter	S	S	S	S	S	S	S	S	S	S	S	S	S
Fuel Gauge	S	S	S	S	S	S	S	S	S	S	S	S	S
Lighted Compass	S	S			5	S	5		5	_	_	_	
Horn	S	S	S	S	S	S	S	S	S	S	S	S	S
Circuit Breakers	S	S	S	S	S	S	S	S	S	S	S	S	S
Starboard Console			_		_		_		_	_	_	5	
STEREO		—					_				_		
AM/FM Stereo w/Auxiliary Port for an Mp3 Player	S	S	S	0	0	S	S	0	0	0	0	S	S
	5	5	5	Ŭ	Ŭ	5	5	Ŭ	U	Ų	U	5	5
Gallon Bow Livewell (Gallons)	LAT (18)	LAT (18)	A (30)	A (18)	A (18)	A (15)	A (15)	A (30)	A (30)	A (30)	A (30)	LAR (12)	LAR (12)
Port Livewell (Gallons)			A (30)	A (10)	A (10)	A (13)	A (13)	A (30)	A (30)	A (30)	A (30)		
Stern Livewell (Gallons)	LART (30)	LART (18)	A (30)	A (30)	A (18)	A (30)	A (30)	A (18)	A (18)	_	_	LA (39)	LA (39)
Baitwell w/Bucket	S		A (30)	S (30)	A (10)	S (30)	A (30)	A (10)	A (10)	_	_	S	S
TROLLING MOTOR				5		5						5	5
Trolling Motor Panel	S	S	S							_		S	S
Trolling Motor Plug				S	S	S	S	S	S	S	S		
Battery Level Gauge	_	_	S		_	5		_	_	_		_	_
Motor Tilt Switch	S	S	S	S	S	S	S					S	S
CLEATS	3	5	5	3	3	3	5	—	—	_	_	3	5
										c	c		
4-4 1/2 Inch Cleats 4-Six Inch Cleats	_	_	 S		S	_	_	S		S 	S 	_	_
4-Six Inch Cleats 4-Six Inch Pull-Up Cleats	S	S				S	S					S	S
LIGHTS	5	3	_	—	_	3	3	_	_	—	_	3	3
Navigation Lights	S	S	S	S	S	S	S	S	S	S	S	S	S
Bow Courtesy Light	S	S	S			S	S					S	S
Stern Courtesy Light	S											S	S
Stern Courtesy Light SEATING	3	—	—	_	—	—	_	—	—	_	—		3
Movable Pedestal	_	(2)	(2)	(2)	(2)	(2)	(2)	(2)	(2)	(2)	(2)	(1)	(1)
Stationary Pedestal		(2)	(2)	(2)	(2)	(2)	(2)	(2)	(2)	(2)		(1)	(1)
Stationary Pedestal Movable Helm Pedestal w/Slider	S		S	S	S	S						S	S
Movable Heim Pedestal W/Slider Movable Heim Pedestal													
	(2)	—	—	—	—	—	—	—	—	—	—	(1)	(1)
Movable Hydraulic Pedestals Rear Convert-A-Bench	(2) S		_		 0			—	—	—		(1)	(1)
								—	—	—	-		
Rear Removable Jump Seats	—		S								-	S	S

⁷80 ⁷800 ⁷80 ⁷80

							¥.	t.					
		~	~	~	REA	130 DC EAD	110N 500H	N. 250	æ		~		
					La La La				ني ۲۰				/
	2000 2000 2000	001200 2000 2000	2000 0000 000 000 000 000 000 000 000 0	20047	¹⁷⁰⁰ ⁰ C ⁴⁰ U ^{4E4}	2000 C EAR	02,200 C (24)	DC FOR	¹⁷ 00 SC Estrolog	DC Export	I too Office	V10 205	180 VIDER
SEATING (continued)									/ ·			/	/
Bow Backrest w/Cushions	S	S		_		S	S						_
Seat Bases	(6)	(6)	(6)	(6)	(6)	(6)	(6)	(6)	(6)	(5)	(5)	(5)	(5)
Bass Seats	(3)	(3)	(3)	(3)	(3)	(3)	(3)	(3)	(3)	(3)	(3)	(3)	(3)
Additional Bass Seat	0	0	0	0	0	0	0	0	0	0	0	0	0
Stem (Hydraulic)	0		—	—	_	—		—			—	0	0
Aluminum Bench Seats	—	_	—	—	_	—	_	—	_	_	—	—	_
Aluminum Split Seats	_	—	—	_					_		—	—	
STORAGE													
Center Rod Storage (In Floor)			—	S	S	S	S	—	_	_	—	S	S
Port Rod Storage (Lighted)	S	S	_	—		—	—	_		_	_		_
Starboard Rod Storage (Lighted)	S	S	—	—	—	—	—	—	—	—	—	—	—
Port Rod Storage		—	S	S	S	S	_	S	S	S	S	_	
Starboard Rod Storage	_	-	S	-	-	—	—	-	_	-	—	-	-
Starboard Side Storage	_	_	_	S	S	S	S	S	S	S	S	_	_
Console Storage	S	S	S	S	S	S	S	—	_	_	—	S	S
Rod Holders	_	_	_	_	_	_	_		-	_		_	_
Bow Storage	S	S	S	S	S	S	S	S	S	S	S	S	S
Stern Storage	S	S	S	S	S	S	S	—	-	_	_	S S	S
Starboard Storage In-Floor Storage			_	_	—	—	—	—		—	—	S S	S
MISCELLANEOUS	3	3	_	—	_	—	—	_	-	—	—	З	_
Bow & Stern Castings w/Handles	_		_	_		_		_			_		_
Oar Locks			_								_		
Nonskid Interior	_	_	_	_	_	_	_	_	_	_	_	_	_
Lockable Glove Box	S	S	S	S	S	S	S	S	_			S	S
Glove Box	_	_	_	_	_	_	_	_	_	S	_	_	_
Toe Kicks	S	S	S	S	_	S	_		_	_			_
Reinforced for Downriggers	S	S	_	S	S	_	_	_	_	_	_	_	_
Bilge Pump	S	S	S	S	S	S	S	S	S	S	S	S	S
Swim Platform	0	0	—	0	0	0	0	—		—	—	—	_
Ski Tow	0	0	—	0	0	0	0	—	_	—	—	—	
Tackle Tray	_	—	_	_		—	—	—	_		—	S	S
Dual Steering	<u> </u>					0				_	—		<u> </u>
Hydraulic Steering	S	_	—	S	—	0		—				S	S
Tilt Steering	S	S	S	S	S	S	S	—	-	—	—	S	S
Anti-Feedback Steering	—	0	—	—	0	S	0	—	_	_	_	_	
Stainless Steel Bow Rail	S	S		—	-	S	S	—	—	—		—	
Twice Baked Urethane Paint	S	S	S	S	S	S	S	S	S	S	S	—	—
CUP HOLDERS						-							
Cup Holders	S	S	S	S	_	S	S	S	S	S	S	S	S
BATTERY/ACCESS	6	<u> </u>	6	6	6	<u> </u>	6	<u> </u>	· · · · · · · · · · · · · · · · · · ·	6	6	<u>,</u>	<u> </u>
8" Access Plate	S O	S	S	S	S	S	S	S	S	S O	S	S	S
Battery Charger Ready		0	0	0	0	0	0	0	0		0	(2)	
Battery Compartments FUEL TANK	(3)	(3)	(3)	(3)	(3)	(3)	(3)	(3)	(3)	(2)	(2)	(3)	(2)
In-Floor Fuel Tank (Gallons)	(40)	(31)	(24)	(31)	(24)	(31)	(24)	(31)	(31)	(24)	(24)	(50)	(50)
IN-FIOOF Fuel Tank (Gallons) CANVAS	(40)	(31)	(24)	(31)	(24)	(31)	(24)	(31)	(31)	(24)	(24)	(30)	(30)
Fisherman's Top	S	0	0	0	0	0	0	0		0	_	0	0
Side Curtains	0	0	0	0	0	0	0	0		0		0	0
Aft Curtains	0	0	0	0	0	0	0	0	_	0	_	0	0
Walk-Through Curtains	0	0	0	0	0	Õ	0	0	_	0	_	0	0
Bow Cover	0	0	0	0	0	0	0	0	_	0	_	0	0
Mooring Cover	0	0	0	0	0	0	0	0	0	0	0	0	0

STANDARDS & OPTIONS SYLVAN BOATS 07 SYLVAN BOATS 07 Solution Solut

									J.F.	4	te	
STANDARDS & OPTION				e s	<i>&</i>	Ę.	Ę.	15 ALASKAN.	13 ALASKAN, DELIVE	224145Kahr	J.J.	
SYLVAN BOATS 07		· / t				14 P		A SE		45K 41	No. L	EF A
	7600 55 551 ECT	7600 75£1£CT	1000 2000 1100 1100 1100	1400 50000 50000	100 10 11 Ft	4300 00 1 20	1500	15 AL	3. ALA	12 ALA	I 400 SEA BREEZE	1200 2E4 BHEEZE
COLORS					~~~~~~~~~~~~~~~~~~~~~~~~~~~~~~~~~~~~~~~	/					, °,	
Black	S	S	—	_	S	S	_		—	—	—	—
Blue	_	_	_	_	_	—	_	_	_	_	_	_
Champagne Charcoal	_	_			-	_		_	_	_	_	-
Gray			_	_		—	_	S	S	S		—
Sandstone	—	—	—	—	_	—	—	—	—	—	—	_
Burgundy Red	_	—	—	—	—	—	—	_	_	—	—	—
HULL				_	—	—	_			_	_	_
Aluminum Hull	_	_	S	S	S	S	S	S	S	S	S	S
Gull Wing Hull	_	_	_	_	—	—	_	_	—	—	—	—
Semi-V Hull 3-Keels	S (3)	S (3)	(3)	(3)	(3)	(3)	(3)	(3)	(3)	(3)	—	_
3-Keels FLOOR/CARPET	(3)	(3)	(3)	(3)	(3)	(3)	(3)	(3)	(3)	(3)		
Treated Floor w/Lifetime Warranty	S	S	S	S	S	S	—	S	S	S	—	—
5-Year Carpet Warranty	S	S	S	S	S	S	_	_	_	_		_
Vinyl Floor Covering Snap-In Carpet	S	S	S	S	S	S		S (*)	S	S (*)	_	_
WINDSHIELD	—	_	_		_	_	_	_	_	_	_	
Curved Walk-Through Windshield	_	—		_	—	—		—	—	—	—	-
Windscreen	0	_	—	_	—	—	_	—	_	_	_	—
CONSOLE/DASH	S											
Tachometer Speedometer	S	_	_	_	_	—	_	_		_	_	_
Volt Meter	_	_	_	_	_	_	_	_	_	_	_	-
Fuel Gauge	—	—	—	—	—	—	—	—	—	—	—	—
Lighted Compass Horn		_	_	_	_	_	_	_	_	_	_	_
Circuit Breakers	S		—	_	 S		_	_	_	_	_	_
Starboard Console	_	_	_	_	0	0	0	0	_	—	_	—
STEREO												
AM/FM Stereo w/ Auxiliary Port for an Mp3 Player LIVEWELL	-	—	—		—	—	-	-	—	—		_
Bow Livewell (Gallons)	_	_	_	_	_	_				_	_	_
Port Livewell (Gallons)	A (21)	A (21)	A (21)	A (15)	(25)	(21)	_	—	_	—	_	—
Stern Livewell (Gallons)	—	—	_	_	—	_	—	—	_	—	—	—
Baitwell w/Bucket TROLLING MOTOR	—	—	—	—	—	—	—	_	_	_	—	_
Trolling Motor Panel	_	_	_	_	_		_	_	—		—	_
Trolling Motor Plug	S	S	S	S	_	—	—	—	—	—	—	—
Battery Level Gauge	_	_		_	_	_	_	_	_	_	_	_
Motor Tilt Switch CLEATS	-	—	—	—	_	—	-	—	—	—	—	—
4-4 1/2 Inch Cleats	_	_	_	_	_			_	_	_	_	_
4-Six Inch Cleats	_	_	_	_	_	_	_	_	_	_	_	_
4-Six Inch Pull-Up Cleats	—	—	—	_	—	—	—	—	—	—	—	-
LIGHTS Navigation Lights	S	S	S	S	S	S		_				-
Bow Courtesy Light	5 —		<u> </u>				_	_	_	—	_	_
Stern Courtesy Light	_	—		—	—	—	—	—	—	—	—	—
SEATING												
Movable Pedestal	(1)	(1) S	(1) S	(1) S	—	—	—	—	—	—	—	-
Stationary Pedestal Movable Helm Pedestal w/Slider		5	<u> </u>	<u> </u>	—	—				—		_
Movable Helm Pedestal	S	_	—	_	—	—	—	_	_	—	_	_
Movable Hydraulic Pedestals	_	—	_	_	_	_	—	_	_	_	—	—
Rear Convert-A-Bench	_	_	_	_	_	—	—	_	—	—	—	_
Rear Removable Jump Seats	_	—	—		—	—	-		—	—	—	—

								4	inter and a second	t,	iches	
	٩	,	Ś	oll fr		Apple A	AppEr	A A A				y _N y
	1600 SC 381. EC.	7 2600 T 581 ECT	5000 500 100 100 100 100 100 100 100 100	1400 50000	2000 15 15 15 15 15 15 15 15 15 15 15 15 15	1400 51/260 51/260	1500 STRIKER	15 41.45K AV. 02	13 ALASKAN	22 41455 414 02	1400 SEA BHEEZ	1200 254 BHEFELE
SEATING (continued)												
Bow Backrest w/Cushions			(2)	(2)	(2)	—	—	—	—	—	—	-
Seat Bases Bass Seats	(4)	(3)	(3) (2)	(3) (2)	(2)	_	_				_	_
Additional Bass Seat	0	0	(2) O	(2) O	0	_	_	_	_	_	—	_
Stem (Hydraulic)	_	_	_	_	_	—	_	_	_	—	—	-
Aluminum Bench Seats	—	—	_	_	—	_	S	S	S	S	S	S
Aluminum Split Seats	—	-	—	—	—	—	—	S	S	S*	—	-
STORAGE Center Rod Storage (In Floor)			_									
Port Rod Storage (In Floor)	_	_	_	_	_	_	_	—	_	_	—	_
Starboard Rod Storage (Lighted)	_	_		_	_	_	_	_	_	_	_	_
Port Rod Storage	_	—	_	_	_	—	_	_	_	_	—	_
Starboard Rod Storage	—	—	S	S	_	—	—	—	—	—	—	—
Starboard Side Storage	—	—	—	—	S	S	—	—	—	—	—	_
Console Storage	_	-	—	—	_	_	_	_	-	_	—	-
Rod Holders			_	_	S	S		S	S	S	_	_
Bow Storage Stern Storage	S	S —	S 	S	S	—	_	_	_	_	_	_
Stern Storage Starboard Storage			_	_	_		_	_	_	_	_	_
In-Floor Storage	_	_	_	_	_	_	_	_	_	_	—	_
MISCELLANEOUS												
Bow & Stern Castings w/Handles		—	—	—	_	_	S	S	S	S	S	S
Oar Locks	—		—	—	—	—	S	—	—	—	S	
Nonskid Interior	_	_	_	_	_		S	S	S	S	S	S
Lockable Glove Box	-	-	S	S	—	_	—	—	—	_	_	
Glove Box Toe Kicks	—	_				—	—	_	_		_	_
Reinforced for Downriggers	_	_	_	_	_	_	_	_	_	_	_	_
Bilge Pump	S	S	S	S	S			_				_
Swim Platform	—	—	—	_	_				—	—	—	_
Ski Tow	—	—	—	—	—	—	—		—	—	—	—
Tackle Tray	_	—		_	_	_	_	_	_	_	_	_
Dual Steering	-	_	-	-	—		—	—	_	-	_	-
Hydraulic Steering Tilt Steering	—	—				—	—	_	_	_	_	_
Anti-Feedback Steering	_	_	_	_	_	_	_	_	_	_	_	_
Stainless Steel Bow Rail			_	_				_	_			_
Twice Baked Urethane Paint	S	S	_	_	_	—	—	—	—	—	_	—
CUP HOLDERS												
Cup Holders	-	_	—	—	—	—	—	—	—	—	—	—
BATTERY/ACCESS												
8" Access Plate Battery Charger Ready	_	_					_	_	_			
Battery Compartments	_	_	_	_		_	_	_	_	_		_
FUEL TANK												
In-Floor Fuel Tank (Gallons)	_	_	_	_	_	_				_		
CANVAS												
Fisherman's Top	_	_	_	_	_	_	_	_	_	_	_	—
Side Curtains	—	—	—	_	_	—	—	—	_	—	_	—
Aft Curtains Walk-Through Curtains	_	_	_				_	_	_		_	_
Bow Cover	_	_	_	_	_	_	_	_	_	_	_	_
Mooring Cover	0	0	0	0	0	0	0	0	0	0	_	_
	-									-		



TO TALK TO THE DEALER NEAREST YOU, DIAL 866-766-9698.

Connects directly to dealer. Please call during business hours

www.sylvanmarine.com The specifications of any Sylvan boat are subject to change without notice. SYLVAN P.O. Box 65 New Paris, IN 46553 SYLVAN WEST P.O. Box 219 Stavton, OR 97383 <mark>SYLVAN SOUTH</mark> P.O. Box 1267 LaGrange, GA 3024 SYLVAN NORTH P.O. Box 129 Minong, WI 54859