Aluminum Boats - Fiberglass Boats - Pontoon Boats

1993

H

NUN-

MERCURY

Chairman of the Board Harold Schrock and his grandson Bradley

Pro Select 16

PRO SELECT

Pro Select

Select the best

The place to be in '93 is inside Sylvan's hot, new Pro Select. Sleek, sporty and loaded with features, the Pro Select is primed for non-stop action and fun.

Pro Select Standards

STITA

Interior lights • 3 bass seats (1 fixed with slider, 2 removable) • Full instrumentation • Tilt steering wheel
Marine carpet on floor and deck
Front and rear raised casting platform • Bilge pump • In-floor storage
Lockable rod storage-port and starboard • Rod holders • Walk-thru windshield • 2 aerated live wells with ICU and bottom drain (23-gallon and 9-gallon) • Trolling motor panel

9-gallon) • Trolling motor panel
• Glove box • 2 tackle trays • Horn
• AM/FM stereo-cassette with 2 speakers • Running lights • Cup holders • Anodized castings • Timers on live well pumps • Aluminum lids on rod lockers • Treated floor and wood with 10-year warranty • Double row rivets and single bottom construction

Colors: Blue • Burgundy • Teal

Pro Select Options

PRO SELECT

Fisherman's top and boot • Side and aft curtains • Bow cover • Mooring cover • Extra seats and pedestals
Windshield for single console

SILVAN

Pro Select 16'

Special Standards: • 24-gallon builtin gas tank • 4 CB bases • 4 cleats

Pro Select 17'


Special Standards: • 31-gallon builtin gas tank • 5 CB bases • 4 large cleats • 2 hydraulic pedestals



Model	Center Length	Beam	Transom Width	Depth	Maximum H.P.	Weight	Aluminum Thick.	Capacity lbs.	People Capacity
Pro Select 17' Dual	17'4"	84"	83"	251/2"	150*	960	.100	1650	6
Pro Select 16' Dual	16'31/2"	811/2"	78"	23"	115	840	.100	1425	5

*All boats using greater than 115 H.P. O.B.s should have dual or hydraulic steering





Capacity People Ibs. Capacity Center Length Maximum H.P. Transom Width Aluminum Weight Depth Beam Thick. Model 5 811/2" 23" 115 840 .100 1425 Sport Select 16' 16'31/2" 78" 23' 1425 5 811/2" 78" 115 780 .100 16'31/2" Super Select 16

Silvan

Super Select 16'

Silvan

Sport Select 16' Standards

24-gallon built-in gas tank • Interior lights • 2 bass seats (1 fixed with slider, 1 removable) • 1 CB base • Full instrumentation • Tilt steering wheel
Bow storage • 1 sleeper seat • Marine carpet on floor and deck • Bow seating with cushions • Bilge pump
In-floor storage • Lockable port rod storage • Rod holders • Walk-thru windshield • 1 aerated live well with ICU and bottom drain (12-gallon)
Timer on live well pump • Trolling motor plug • Glove box • 1 tackle tray
Horn • AM/FM stereo-cassette with 2 speakers • Running lights • Cup holders • Anodized castings • Treated floor and wood with 10-year warranty
Double row rivets and single bottom construction

Color: Teal

Sport Select 16' Options

- Bow platform insert with bass seat
 Extra seats and pedestals
 Exhermon's for and
- Fisherman's top and canvas



Super Select 16' Standards

another the state of the

SELECT

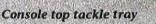
SPORT SELECT

• 24-gallon built-in gas tank • 3 bass seats (1 fixed with slider, 2 removable) • Gas gauge • Front raised casting platform • Bilge pump • Lockable port rod storage • Rod holders • Walkthru windshield • 1 aerated live well with ICU and bottom drain (23-gallon) • Trolling motor plug • Glove box • Running lights • Anodized castings • Aluminum lids on rod lockers • Treated floor and wood with 10-year warranty • Double row rivets and single bottom construction Color: Blue

Super Select 16' Options

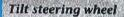
Extra seats and pedestals
Fisherman's top and canvas





Live well with ICU and drain









Super Sportster A super value - a sporty boat

Super Sportster 21' O.B.

For fishing or pleasure, the Super Sportster does it all! Super fishing features like a live well, lockable rod storage and rod holders; bow cushions, sleeper seats and lounges for super comfort. Two super boats in one for twice the fun.

SUPER SPORTSTER

Super Sportster Standards

 4 Cleats • Bow rails • Side bumper rails • Full instrumentation • Carpeted floor and deck • Bilge pump • Side storage • Lockable rod storage (port side) • Rod holders • Horn • Walk-thru windshield • Port side console with glove box • Live well with swivel bass seat and ICU • Running lights • Bold ccent striping • Bow cushions and k rests • AM/FM stereo-cassette • exterior antenna • 1 sleeper seat • d floor and wood with 10-year • Double row rivets and m construction

4

ter Options 1 canvas cover • Side 'atform . arms

Super Sportster 21' O.B. & I/O

Special Standards: • 30-gallon builtin gas tank (24-gallon I/O) • Stern rails with ladder (I/O) • Top and boot • Bilge blower (I/O) • In-floor storage • Bow storage • Rear and convertible lounge (I/O) • Bench seats (O.B.) • Removable rear jump seats (I/O) Special Options: • Bow curtains

Super Sportster 19' O.B. & I/O

Special Standards: • 30-gallon builtin gas tank (24-gallon 1/O) • Top and boot • Bilge blower (1/O) • In-floor storage • Ladder (1/O) • Removable rear jump seats (1/O)





Super Sportster It's the one for fishing or fun!

12.1. 1

5 × 14 X

Super Sportster 18' O.B.

SUPER SPORTSTER

9

Syltran

6)

0

Super Sportster 17' O.B.

Super Sportster 16' O.B.

SILVAN

SUPER SPORTSTER

0

SUPER SPORTSTER



Opt. Front platform and seat base



Super Sportster 18' O.B. Special Standards: • 23-gallon builtin gas tank • Top and boot • In-floor storage • Table • Rear jump seats

Super Sportster 17' O.B. Special Standards: • 23-gallon builtin gas tank • In-floor storage

Super Sportster 16' O.B. Special Standards: • 17-gallon builtin gas tank Special Options: • Top and boot




Table-Super Sportster 18' O.B.



Model	Center Length	Beam	Transom Width	Depth	Maximum H.P.	Weight	Aluminum Thick.	Capacity lbs.	People Copacity
Super Sportster 21' I/O	20'7"	90"	85"	42"	145	1150	.100	2100	9
Super Sportster 21' O.B.	20'7"	90"	85"	42"	180*	1100	.100	2200	9
Super Sportster 19' I/O	18'10"	87"	84"	42"	145	1095	.100	1825	8
Super Sportster 19' O.B.	18'10"	87"	84"	42"	175*	1045	.100	1955	8
Super Sportster 18' O.B.	18'51/2"	82"	75"	381/4"	140*	990	.080	1810	
Super Sportster 17' O.B.	16'9"	83"	79"	371/2"	130*	800	.100	1700	7
Super Sportster 16' O.B.	16'2"	76"	70"	331/2"	90	690	.080	1300	5

*All boats using greater than 115 H.P. O.B.s should have dual or hydraulic steering

Pro Fisherman

A pro really knows how to fish

features as the pros at an affordable price everyone will

Pro Fisherman Standards

 4 Cleats • Side bumper rails • Raised front casting platform • Carpeted floor and deck • Bilge pump • Front storage • Lockable storage compart-ments (2-Dual console; 1-Single console) . Port and starboard lockable rod storage • Rod holders • Tackle tray • Horn • Large front aerated live well with pump and ICU • Interior lights • Running lights • Bold accent striping • 3 pedestal bass seats (1 fixed with slider, 2 hydraulic removable) • 4 CB bases • AM/FM stereo-cassette with exterior antenna • Trolling motor receptacle • Treated floor and wood with 10-year warranty . Double row rivets and single bottom construction Colors: Blue • Burgundy (21' Burgundy only)

Pro Fisherman gets the job done in professional style.

Pro Fisherman Options

 Mooring cover
 Bow cover • 1 sleeper seat • Seat arms • Extra seats and pedestals

Pro Fisherman 21'

Special Standards: • 30-gallon builtin gas tank . Fisherman's top and boot • Full instrumentation • In-floor storage • Walk-thru windshield • Port side console with glove box • Sliding doors to battery area

Pro Fisherman 17'

Special Standards: • 23-gallon builtin gas tank • Full instrumentation • In-floor storage • 1 lockable storage compartment (Single console) • Walk-thru windshield (Dual console) Glove box (Dual console)
 Special Options:

 Fisherman's top and canvas
 Regular top and boot
 Windshield (Single console)
 Bow

 cushions

这个的人



Pro Fisherman 16'

Special Standards: • 17-gallon builtin gas tank • 2 lockable storage com-partments (Dual console) • 1 lockable storage compartment (Single console) • Walk-thru windshield (Dual console) Sliding doors to battery area
 Glove box

Options: • Fisherman's top and canvas . Regular top and boot





States Street

11

160.345

Eliminator One "reel" serious boat

Eliminate the fishing competition with standout features like the raised casting platform, front and rear live wells, lockable rod storage and full instrumentation. There's plenty of storage for your gear, and the tough, riveted hull can take on any kind of water.

Eliminator 19' Dual

Eliminator Standards

4 cleats • Side bumper rails • Raised front casting platform • Carpeted floor and deck • Full instrumentation
Bilge pump • Front storage • In-floor storage • Port and starboard lockable rod storage • Rod holders • Horn
• Front and rear live wells with pump and ICU • Interior lights • Running lights • Bold accent striping
• 3 pedestal bass seats (1 fixed with slider, 2 hydraulic removable) • 4 CB bases • AM/FM stereo-cassette with exterior antennas • Trolling motor panel • Treated floor and wood with 10-year warranty • Double row rivets and single bottom construction

Eliminator Options

Bow rails • Top (Single console)
Mooring cover • Windshield (Single console) • Seat arms • Additional bass seats • Side and aft curtains and bow cover (Dual console)

Eliminator 19'

Special Standards: • 30-gallon builtin gas tank • Fisherman's top and canvas • Top and boot (Dual console) • 3 lockable storage areas (Single console) • 4 lockable storage areas (Dual console) • Walk-thru windshield (Dual console) • Port side console with glove box (Dual console) Color: Blue

Eliminator 17'

Special Standards: • 23-gallon builtin gas tank • 3 lockable storage areas (Dual console) • 2 lockable storage areas (Single console) Special Options: • Fisherman's top and canvas • Top and boot (Dual console)

ELIMINATOR

Colors: Blue • Teal



Model	Center Length	Beam	Transom Width	Depth	Maximum H.P.	Weight	Aluminum Thick.	Capacity lbs.	People Capacity
Eliminator 19' Dual	18'10"	87"	84"	42"	175*	1075	.100	1955	8
Eliminator 19'	18'10"	87"	84"	42"	175*	1050	.100	1955	8
Eliminator 17' Dual	16'9"	83"	79"	371/2"	130*	825	.100	1550	6
Eliminator 17'	16'9"	83"	79"	371/2"	130*	800	.100	1550	6

*All boats using greater than 115 H.P. O.B.s should have dual or hydraulic steering



Offshore • Sea Monster Back Troller

Different boats for different folks

Fishing or cruising, luxurious or practical; Sylvan has something for every boating enthusiast.

Offshore Standards

• 4 Cleats • Bow rails • Side grab rails • Side bumper rails • Top and boot • Full instrumentation • Full camper enclosure • Marine carpet • Vinyl deck covering • Front hatch • Bilge pump • Windshield • Running lights • Bold accent striping • Horn • AM/FM stereocassette with exterior antenna • Raised front seats • Treated floor and wood with 10-year warranty • Double row rivets and single bottom construction Color: Burgundy

Offshore 22' I/O & Hardtop

Special Standards: • 20-gallon builtin gas tanks (2) • Stern rails with ladder • Porti-potti space • Cabin curtains • Bilge blower • Side storage • Starboard windshield wipers (Hardtop) • Port side console with glove box & grab rail • Interior lights • Rear and convertible lounge • Removable rear jump seats • 2 cup holders • Cabin top rail • Ice chest Special Options: • Mooring cover

Offshore 22' O.B. & Hardtop

Special Standards: • 20-gallon builtin gas tanks (2) • Porti-potti space • Cabin curtains • Side storage • Starboard windshield wipers (Hardtop) • Port side console with glove box & grab rail • Interior lights • Removable rear bench seats • 2 cup holders • Cabin top rail • Ice chest Special Options: • Mooring cover

Offshore 21' I/O

Special Standards: • 20-gallon builtin gas tanks (2) • Porti-potti space • Bilge blower • Rod holders • Port side console with glove box & grab rail • Interior lights • Removable rear jump seats • 2 cup holders Special Options: • Mooring cover

Offshore 21' O.B.

Special Standards: • 20-gallon builtin gas tanks (2) • Porti-potti space • Rod holders • Port side console with glove box & grab rail • Interior lights (Note: 25" single motor needed-regular long shaft for twins) • 2 removable pedestal seats • 2 cup holders Special Options: • Mooring cover

Sea Monster 16' Standards

12-gallon built-in gas tank • 4 cleats
Carpeted floor and deck • Raised front casting platform • Bilge pump
Lockable rod storage (Port side)
Large aerated live well with pump and ICU • Running lights • Horn
Bold accent striping • 3 bass seats (1 fixed with slider, 2 removable) • 3 CB bases • AM/FM stereo-cassette with exterior antenna • Treated floor and wood with 10-year warranty • Double row rivets and single bottom construction • Trolling motor receptacle Color: Blue

Sea Monster 16' Options

• Bow rails • Mooring cover • Bimini top • Windshield • Seat arms • 1 bass seat

Sea Monster 15' Standards

• Carpeted floor and deck • Raised front casting platform • Bilge pump • Bow storage • Lockable rod storage (Port side) • Large front aerated live well with pump • Bow and stern removable running lights • Bold accent striping • 3 bass seats (1 fixed, 2 removable) and 3 CB bases (Side console) • 2 bass seats (1 fixed, 1 removable) and 2 CB bases (Tiller Model) • 2 cup holders • Lockable storage • Glove box • Treated floor with 10-year warranty Color: Blue

Sea Monster 15' Options

• Mooring cover • Windshield • Seat arms • Extra CB base & bass seat

Model	Center Length	Beam	Transom Width	Depth	Maximum H.P.	Weight	Aluminum Thick.	Capacity Ibs.	People
Offshore 22' I/O	21'7"	92"	85"	44"	175	1540	.100	2100	10
Offshore 22' O.B.	21'7"	92"	85"	44"	180*	1430	.100	2400	10
Offshore 21' I/O	20'9"	90"	85"	42"	175	1330	.100	1900	8
Offshore 21' O.B.	20'9"	90"	85"	42"	180*	1300	.100	2100	9
Sea Monster 16'	16'2"	76"	70"	331/2"	90	610	.080	1200	4
Sea Monster 15'	15'5"	72"	611/4"	32"	50	540	.070	1000	4
Back Troller 16'	16'2"	76"	70"	331/2"	60	620	.080	1350	5

*All boats using greater than 115 H.P. O.B.s should have dual or hydraulic steering



Sea Iro

Sylvan makes trolling for value, practicality and fun a snap

If you're looking for some good fishing spots, try the inside of these energetic go-getters. They're built for fishing and have plenty of room, plus our

outstanding warranty. From front to back, you'll find traditional Sylvan value and dependability.

1000

SEA TROLLER

Driver's console

Sport Troller 14'

*i*e .13 1-1-16

SVILIAM


Sea Troller 16'

Sea Troller 16' Standards

17-gallon built-in gas tank • 4 cleats
Carpeted front deck and interior
Raised front casting platform • Bilge pump • Front storage • Large front and rear aerated live well with pump and ICU • Trolling motor receptacle
Interior lights • Running lights
Bold accent striping • 3 bass seats
(1 fixed, 2 removable) • 3 CB bases
Treated floor and wood with 10-year Treated floor and wood with 10-year warranty • Double row rivets and single bottom construction **Color:** Blue

Sea Troller 16' Options Mooring cover





Front platform, storage & live well

Sport Troller 16' & 14' Standards

(0)

• Carpeted floor • Raised front casting platform with storage • Dual rod storage • Glove box • Aerated live well with pump • Trolling motor receptacle (16' only) • Running lights • Bold accent striping • 2 bass seats (1 fixed, 1 removable) • 3 CB bases • 3 cup holders (16') • Treated floor with 10-year warranty Color: Blue

Sport Troller 16' & 14' Options

Mooring cover
 Console

Sea Snapper 16' & 14' Standards

• Aluminum seats • Oar locks • Stern castings • Bow castings • Non-skid interior

Color: White

Sea Snapper 16' & 14' Options

Console with steering
 Clamp-on seat

STATE TO STORE

ar 440.57

SEA SNAPPER

CAN SAN

Super Snapper 16' & 14' Standards

• Marine carpet • Aluminum seats with carpet • Rod holders • Under-seat storage • Live well with pump and bottom drain • Thru-hull drain • Walk-thru seat • Raised bow platform (16') • Running lights Color: Blue

Super Snapper 16' & 14' Options

WERE PROVED

SEA SNAPPER

STIFAT

 Mooring cover
 Console with steering
 Clamp-on seat

Super Snapper 14'

Sea Snapper 16'

	Beam	Width	Depth	Maximum H.P.	Weight	Aluminum Thick.	Capacity lbs.	People Capacity
16'2"	76"	70"	331/2"	60	650	.080	1350	5
16'10"	83"	611/4"	33"	40	420			4
14'	63"	59"	293/4"	40	350		Contraction of the second second	4
16'5"	701/2"	63"	31"	40				5
14'2"	681/2"	60"	30"	35				5
16'5"	701/2"	63"	31"					4
14'2"	68 ¹ /2"	60"	30"	35	285	and the second se	Contraction of the second s	5
	16'10" 14' 16'5" 14'2" 16'5"	16'10" 83" 14' 63" 16'5" 701/2" 14'2" 681/2" 16'5" 701/2"	16'10" 83" 61 ¹ /4" 14' 63" 59" 16'5" 70 ¹ /2" 63" 14'2" 68 ¹ /2" 60" 16'5" 70 ¹ /2" 63"	$\begin{array}{c ccccccccccccccccccccccccccccccccccc$	$\begin{array}{c ccccccccccccccccccccccccccccccccccc$	$\begin{array}{c ccccccccccccccccccccccccccccccccccc$	$\begin{array}{c ccccccccccccccccccccccccccccccccccc$	$16' 10"$ $83"$ $61'/4"$ $33"$ 40 420 $.064$ 1100 $14'$ $63"$ $59"$ $29^3/4"$ 40 350 $.064$ 1100 $14'$ $63"$ $59"$ $29^3/4"$ 40 350 $.064$ 975 $16'5"$ $70'/2"$ $63"$ $31"$ 40 330 $.064$ 1100 $14'2"$ $68'/2"$ $60"$ $30"$ 35 210 $.064$ 1000 $16'5"$ $70'/2"$ $63"$ $31"$ 40 370 $.070$ 1100

Sea Snapper 14'

SVIVAN

Sea Breeze - Advantage Striker - Yukon

Classic Fisherman 14' W/Con

Go fish - and enjoy every minute of it

Economy and practicality are featured in these sturdy performers. The rugged construction, design and reliability of these fishing fanatics show why Sylvan is renowned for its aluminum boats. Easy to handle with lots of space, they let you get right down to business.

Classic Fisherman 14' (Side Console & Tiller Models) Standards

• Carpeted floor • Raised front casting platform with storage • Aerated live well with pump • Trolling motor receptacle • Running lights • Bold accent striping • 2 bass seats (1 removable, 1 with swivel) • Rod holders • Side storage • Treated floor with 10-year warranty Color: Blue

Classic Fisherman 14' Options

Mooring cover
 CS1 sun top

• Windshield • Rear casting platform

Sea Breeze 14' & 12' Standards

• Aluminum seats • Oar locks • Stern castings • Bow castings • Non-skid interior

Color: White

Advantage 12' Standards

Aluminum seats
 Oar locks
 Stern
castings
 Bow castings
 Non-skid
interior

Advantage 12' Options

Mooring cover • Clamp-on seat

Striker 15' Standards

• Aluminum seats • Oar locks • Stern castings • Bow castings • Non-skid interior

Color: Gray

Striker 15' Options

Mooring cover
 Clamp-on seat
 Console with steering

Model	Center Length	Beam	Transom Width	Depth	Maximum H.P.	Weight	Aluminum Thick.	Capacity Ibs.	People Capacity
Classic Fisherman 14'	14'2"	671/2"	60"	30"	40	380	.064	1000	5
Classic Fisherman 14'wor	con 14'2"	671/2"	60"	30"	35	360	.064	1000	5
Sea Breeze 14'	13'10"	58"	50 ¹ /2"	20"	15	126	.050	695	3
Sea Breeze 12'	11'9"	56"	501/2"	20"	10	112	.050	565	3
Sea Snapper 16'	16'5"	681/2"	63"	31"	40	330	.064	1100	5
Sea Snapper 14'	14'2"	671/2"	60"	30"	35	210	.064	1000	5
Advantage 12'	11'9"	52"	461/2"	17"	7.5	93	.050	455	2
Striker 15'	15'5"	72"	611/4"	32"	40	340	.070	1100	4
Yukon 15'	14'11"	68"	58 ³ /4"	27"	35	220	.064	850	3
Yukon 13'	12'111/2"	653/4"	561/4"	26"	15	190	.064	700	4

Classic Fisherman 14' WO/Con

Sea Breeze 14'

Striker 15'

Advantage 12'



Yukon 13' & 15'

AA

sto

100

Yukon 15' & 13' Standards • Aluminum seats • Oar locks • Stern castings • Bow castings • Non-skid interior **Color:** Blue

Yukon 15' & 13' Options

- Mooring cover Clamp-on seat Console with steering



Pro Bass - Crappie Bass - Jon - Canoe

Boldly float where no one has floated before

1750 Pro Bass Standards

- 12-gallon built-in gas tank
 Aluminum floor, lid and stringers
 Bow casting platform with storage and live well
 Rear casting platform with storage and live well
 2 remov-ble bases of a live well able bass seats • Instrumentation AM/FM stereo-cassette with exterior antenna • Rod storage

1650 Pro Crappie Standards

 Aluminum floor, lid and stringers Bow casting platform with storage 2 gerated live wells
 2 removable bass seats • Instrumentation AM/FM stereo-cassette with exterior antenna • Rod holders

1544 Crappie Standards

 Aluminum floor, lid and stringers Bow casting platform with storage Aerated live well
 2 removable bass seats • Rod holders • Glove box Center console



1644 Bass Standards

- 12-gallon built-in gas tank
- Aluminum floor, lid and stringers
- Bow casting platform with storage
- Rear casting platform with storage and live well 2 removable bass seats
- Instrumentation AM/FM stereo-
- cassette with exterior antenna Rod holders

1457 JON, 1672 JON & 1472 **ION Standards**

 Aluminum seats
 Oar locks
 Stern castings • Bow castings • Non-skid interior

1457 JON, 1672 JON & 1472 **ION Options**

 Mooring cover • Clamp-on seat Center seat live well

1432 JON, 1232 JON & 1032 **JON Standards**

 Aluminum seats
 Oar locks
 Stern castings • Bow castings • Non-skid interior

Transom

Model	Length	Beam	Width	Depth	H.P.	Weight	Thick.	lbs.	Capacity
1750 Pro Bass	17'	75"	71"	22"	70	715	.080	950	3
1644 Bass	16'	67"	66"	22"	45	580	.080	850	3
1650 Pro Crappie	16'	75"	71"	22"	60	605	.080	950	3
1544 Crappie	15'	67"	66"	22"	45	435	.080	850	3
1672 Jon	16'	72"	71"	20"	35	260	.072	900	4
1472 Jon	14'	72"	71"	20"	25	220	.072	900	Withouse 4 and the
1457 Jon	14'	57"	56"	17"	15	140	.070	615	3
1432 Jon	14'	51"	50"	16"	7	100	.050	390	2
1232 Jon	12'	51"	50"	16"	6	80	.050	390	2
1032 Jon	10'	51"	50"	16"	3	55	.050	290	2
Canoe 17'	17'	39"	1			80	.050	730	4
Canoe 16'	15'10"	39"	1 · · ·	and the second second	1.10-	78	.050	715	3
Canoe 15'	15'	37"	÷		(S. 6) - 5	74	.050	575	3
A STATE OF A	THE PROPERTY OF THE PARTY OF TH	A DESCRIPTION OF A DESC	THE STATE OF MANY AND A READ	A STATE OF A STATE OF A STATE			In TWO IS CONTRACT OF A DATA OF A DATA	No. of Concession, Name of Concession, Name of Street, or other	IN DESCRIPTION OF ANY DESCRIPTION OF A D

Maximum

Secluded, hard-to-reach fishing spots are what these tough customers are made for. Wide, flat bottoms let you get off the beaten track and in close where the action is.

Aluminum Capacity People



V188 I/O & Sport I/O Standards

• 24-gallon built-in gas tank • 4 cleats • Bow rails • Full instrumentation • Tilt steering wheel • Self-storing top and boot • Marine carpet • Bilge pump and blower • Side storage • In-floor ski storage • Bow storage • Walk-thru, wraparound windshield • Glove box • Running lights • Bold accent striping • Full swim platform with swing-down step • Ski ring • Bow cushions and back rests • Cup holders • Side panel kickboard storage • AM/ FM stereo-cassette with exterior antenna

V209-V188-VFC 175-V

SIVAL

What does the "V" stand for? Vrrooooooom!

V209 I/O & Sport I/O Standards

30-gallon built-in gas tank • 4 cleats
Bow rails • Grab rail • Stern rails
Full instrumentation • Self-storing top and boot • Marine carpet • Bilge pump and blower • Side storage

In-floor ski storage * Bow storage
Walk-thru, wraparound windshield
Glove box * Running lights * Bold accent striping * Full swim platform with swing-down step * Ski ring
Bow cushions and back rests * Side panel kickboard storage * AM/FM stereo-cassette with exterior antenna

Colors: Almond/Blue • Almond/Red • Almond/Teal • Gray/Blue • Gray/ Red • Gray/Teal

V209 I/O & Sport I/O Options

Mooring cover
 Bow cover
 Side and aft curtains

V209 1/0

Special Standards: • 2 sleeper seats • Rear jump seats

V209 Sport I/O

Special Standards: • Ice chest • Rear sun lounger with bench seat • 2 bucket seats • Carpeted engine well storage Colors: Almond/Blue • Almond/Red • Almond/Teal • Gray/Blue • Gray/ Red • Gray/Teal

V188 I/O & Sport I/O Options

Mooring cover

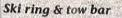
 Bow cover
 Side
 and aft curtains

V188 Sport I/O Special Standards: • Rear sun lounger with bench seat • 2 bucket seats • Carpeted engine well storage • Ice chest

V188 I/O Special Standards: • 2 sleeper seats • Rear jump seats

V209 1/0

2



.



V170 O.B. Standards

SVIVA

- 24-gallon built-in gas tank
 2 convertible sleeper seats Full rear seat with storage compartments
 Storage compartments Teak trim
- Glove compartment Bilge pump Walk-thru safety glass windshield
- Ski storage
- Colors: Almond/Blue Almond/Red Almond/Teal Gray/Blue Gray/ Red Gray/Teal

V170 O.B. Options

(0)

 Complete convertible top
 Mooring
 cover
 AM/FM stereo-cassette with 4 speakers and exterior antenna



23-gallon built-in gas tank • 4 cleats
Bow rails • Raised front casting platform • Bilge pump • In-floor storage
Windshield with grab rail • Center console with front seat and storage
Running lights • Front ice cooler
Bold accent striping • Self-draining inner liner • Flip-back driver's seat with live well and pump

Sylvan

Sylicar

VFC 175

Colors: Almond/Blue • Almond/Red • Almond/Teal • Gray/Blue • Gray/ Red • Gray/Teal

VFC 175 Options

• Full instrumentation • Bimini top • Mooring cover

	Model	Center Length	Beam	Transom Width	Depth	Maximum H.P.	Weight	Capacity lbs.	People Capacity
A CONTRACT OF CALL	V209.1/O	20'9"	98"	95"	34"	260	1850	1700	8
	V209 Sport I/O	20'9"	98"	95"	34"	260	1850	1700	8
	V188 I/O	18'8"	90"	87"	34"	230	1400	1565	8
And a summer of the second	V188 Sport I/O	18'8"	90"	87"	34"	230	1400	1565	8
mercruiser	V170 O.B.	17'	83"	75"	42"	115	1150	1500	7
STERN DRIVES/INBOARDS	VFC 175	16'8"	90"	83"	27"	140	1100	1915	5

V170 O.B.

STIDAM

Room to roam and speed to spare. Relax and stretch out with your family or crank it up for some fast skiing with our exciting Space Decks.

2300 Space Deck Standards

 50-gallon built-in gas tank
 Deluxe console with windscreen • Full instrumentation • Porti-potti • Sun deck • Sink • 48-quart Igloo cooler • Table • L-group seating in rear • 2 large front couches • In-floor storage • Under sun deck storage • Side panel storage • Running lights • Marine storage • Running lights • Marine carpet • Bilge pump • Sony stereo with 4 speakers • Horn • 3 swing-in gates • 4 cleats • Captain's chair • Courtesy light • Color coordinated Bimini top • 2 rear entry ladders Laminated floor

Colors: Almond/Blue • Almond/Red • Almond/Teal

SUN CHASER

pace Deck Room and speed

2100 Space Deck Standards

• 50-gallon built-in gas tank • 4 cleats • Full instrumentation • Deluxe console • Captain's chair • Rear L-group seating • 2 large front couches • 3 swing-in gates • Running lights • Horn • In-floor storage • Sun deck AM/FM stereo-cassette with 4 speakers • Bilge pump • Table • Color coordinated Bimini top

D

D

Colors: Almond/Blue • Almond/Red Almond/Teal

2100 & 1900 Space Deck Options

Porti-potti

1900 Space Deck Cruising Package O.B. & Fishing Package O.B. Standards

• 30-gallon built-in gas tank • 4 cleats • Full instrumentation • Marine carpet • Bilge pump • Blower • In-floor ski storage • Bow storage • Running lights • AM/FM stereo-cassette with 4 speakers and exterior antenna

• Cup holders • 3 swing-in gates • Bold accent striping • Captain's chair • 1 rear L-shaped bench seat • Flip-back storage box • Table • Sun

deck • Cooler • Laminated floor • Under seat storage • Side panel storage • Under sun deck storage • 5 layers of fiberglass and 3 layers installing stringers • 2 layers of 18 oz. hand-laid woven roving • Bimini top Stringer system fully encapsulated in fiberglass

Colors: Almond/Blue • Almond/Red Almond/Teal

1900 Space Deck Cruising Package

Special Standards: • 2 front bench seats

1900 Space Deck Fishing Package

Special Standards: • Live well • Flipback storage box • 2 removable bass seats

SVIUA

2300 Space Deck



*All boats using greater than 115 H.P. O.B.s should have dual or hydraulic steering

Space Ship Out of this world thrills

2000 Space Ship I/O

Special Standards: • Molded fiberglass seating with 4" foam upholstery • Molded fiberglass swim platform with boarding ladder • Ski tow Special Options: • Extra 25-gallon fuel tank • Tilt steering

1800 Space Ship I/O

Special Standards: • Molded fiberglass seating with 4" foam upholstery • Molded fiberglass swim platform with boarding ladder • Ski tow Special Options: • Tilt steering • Side bench seat model (Full side seating in place of port console)

Unbottle the throttle for pure pulse-quickening, heart-stopping, eye-popping, electrifying, hair-flying boating exhilaration. Find out why space travel is so thrilling.

Space Ship I/O Standards

25-gallon fuel tank • Wraparound bow and stern seating • Euro-style full wraparound Venturi windshield
Welded stainless steel bow and stern rails • Full instrumentation • Switch panel with breakers, no fuses • Depth gauge • Deluxe marine carpet
Custom graphics • Prefixx finished upholstery • Custom steering wheel
Interior courtesy lights • Adjustable helm seat sliders • Carpeted storage under all seats • Cup holders
Large gel-coated engine area for serviceability • Two large engine area storage boxes with drains • Deluxe slideout Sony stereo with 4 Sony speakers • Plexiglass cocktail table
Forward lounge cushions • Bilge pump • Horn • Lockable glove box
Colors: Almond/Blue • Almond/Red
Almond/Teal • Gray/Blue • Gray/ Red • Gray/Teal

Space Ship I/O Options

Bimini top • Mooring cover

2300 Space Ship I/O

Special Standards: • Molded fiberglass seating with 4" and 5" foam upholstery • Molded fiberglass swim platform with dual boarding ladders • Exterior boarding lights • Lighted status panel • Heavy duty ski tow • Two molded coolers under aft seat • Tilt steering • Power Actuator for engine sun lounge Special Options: • Extra 25-gallon fuel tank

Model	Center Length	Beam	Transom Width	Depth	Maximum H.P.	Weight	Capacity Ibs.	People Capacity
2300 Space Ship I/O	23'4"	99"	90"	35"	260	2460	2400	14
2000 Space Ship I/O	20'	94"	84"	33"	230	1800	1655	11
1800 Space Ship I/O	18'5"	87"	79"	29"	175	1400	1370	9
1500 Space Ship O.B.	15'4"	94"	85"	24"	100	1075	1600	7

1500 Space Ship O.B. Standards

- 12-gallon built-in gas tank 4 cleats
 Side grab rails Marine carpet
 Bilge pump Wind deflector Glove
 box Lights Teak step pads Teak
 swim platform with swing-down step
 Bow cushions and back rests
 1 bucket seat 2 rear jump seats
 Cup holders

Colors: Almond/Blue • Almond/Red • Almond/Teal • Gray/Blue • Gray/ Red • Gray/Teal

1800 Space Ship I/O

SUN CHASE

2000 Space Ship I/O

SUN CHASER

2300 Space Ship I/O



Sur Cital

1500 Space Ship O.B.

SUITE

Sun Chaser

Chase some fun in the sun

When you and your family want to chase after some good times, you'll catch them with a Sun Chaser.

0 12

Sun Chaser Standards

Deluxe helm with instrumentation and windshield • Barrel helm seat
 Anodized 11/4" railing • 22"-.080 gauge tubes • AM/FM stereo-cassette
 XL50/50-year warranty treated floor • Horn • Buggy top • Stainless steel hardware • Custom side graphics
 Deluxe marine carpet • Fire extinguisher • Wolmanized plywood in all seat frames • Binnacle controls
 Color coordinated tops

Colors: Almond/Blue • Almond/Red • Almond/Teal

Sun Chaser Options

• Mooring cover • Furniture cover • Boarding ladder • Porti-Potti

824 Sun Chaser

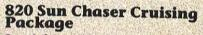
SVIVAN

Special Standards: • 24-gallon fuel tank • Full seating-full rear bench seat with wraparound corners • Side bench seat with arm rests • Entertainment center with ice box • Bench seats forward with arm rests • Aft sun lounge • Cocktail table • 3 gates

SUN CHASER

824 Sun Chaser Cruising Package W/Porti-Potti





Special Standards: • 24-gallon fuel tank • Full seating-full rear bench seat with wraparound corners • Side bench seat with arm rests • Forward starboard bench seat with arm rests * 2-barrel chairs and cocktail table forward port side • 3 gates (2 wheel chair gates)

chair gates) Special Options: • Bench with arm rest (in place of barrel chairs) • Sun deck • Porti-Potti

820 Sun Chaser Fishing Package

Special Standards: • 24-gallon fuel tank • 2 bass seats forward • Flip-back seat with live well • Aft bench seat with wraparound corners • 3 gates

820 Sun Chaser Fishing Package





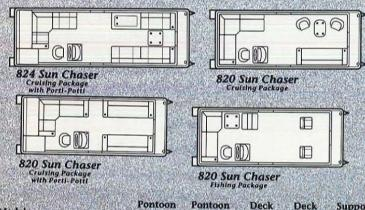
1

C

820 Sun Chaser W/Porti-Potti

820 Sun Chaser

SUN CHASER



Model	Pontoon Length	Pontoon Diameter	Deck Length	Deck Width	Support Channels	Maximum H.P.	Capacity Ibs.	People Copacity
824 Sun Chaser	24'	22"	22'6"	8'	15	115	2500	12
820 Sun Chaser Cruising	20'	22"	17'4"	8'	13	75	1900	10
820 Sun Chaser Fishing	20'	22"	17'4"	8'	13	75	1900	10



Special Edition Sylvan makes boating special

Salar Vi

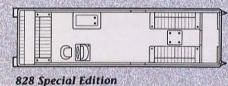
828, 824 & 820 Special Editions Options • Furniture covers • Four seating

• Furniture covers • Four seating groups: A-Standard, B-L-shaped, C-L-shaped with table and 2 chairs, D-Standard with table and 2 chairs • Mooring cover • Aluminum top • Boarding ladder • Adjustable transom-max 35 H.P. (no extra cost) • Porti-potti • Color coordinated tops Do

828, 824 & 820 Special Editions Standards

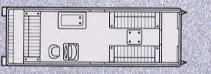
• 24-gallon built-in gas tank • 3 furniture units • Sun deck • Bar with ice box • Deluxe helm seat • Horn • High pile marine carpeting • Bow rails • Table • Anodized 1/4" railing • Bold accent striping • Deluxe console with full instrumentation and windshield • Binnacle controls • Running lights • Right-hand steering • XL50/50-year warranty treated floor • Etched pontoon tubes (.080) • 3 gates • Cup holders • 22" tubes & 115 H.P. rating (820/75 H.P.) • AM/FM stereo-cassette with exterior antenna • Removable table with 4 cup holders • Quilted furniture • Stainless steel hardware • Fire extinguisher

Colors: Blue • Burgundy • Teal



824 Special Edition

SVIJAN



824 Special Edition

824 Special Edition W/Porti-Potti

SILVAN

Porti-Potti

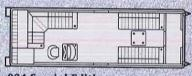
820 Special Edition W/L-Seat

STUAM

Silian

820 Special Edition

6



STIUAN

824 Special Edition

Ē	•••	0::0	
	O M)	ruunne.	199.00

824 Special Edition

820 Special Edition

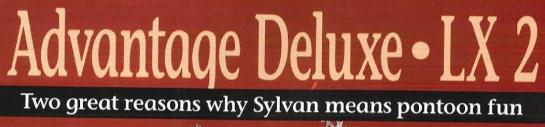
п

OD

.

.

Model	Pontoon Length	Pontoon Diameter	Deck Length	Deck Width	Support Channels	Maximum H.P.	Capacity lbs.	People Capacity
828 Special Edition	28'	22"	26'6"	8'	17	115	2750	17
824 Special Edition	24'	22"	22'6"	8'	15	115	2200	12
820 Special Edition	20'	22"	18'6"	8'	13	75	1900	10



Rear lounge and sink-LX 2

163

Silvan

820 LX 2

SILVAN

MERCURY OUTBOARDS

SIVAN

820 Advantage Deluxe

()

824 & 820 LX 2 Standards

• 24-gallon built-in gas tank • 3 furniture units • Sun deck • Deluxe helm seat • Horn • High pile marine carpeting • Bow rails • Anodized 1¼" railing • Bold accent striping • Deluxe console with full instrumentation and windshield • Binnacle controls • Running lights • Right-hand steering • XL50/50-year warranty treated floor • Etched pontoon tubes (.080) • 3 gates • Cup holders • 22" tubes & 115 H.P. rating (820/75 H.P.) • AM/FM stereo-cassette with exterior antenna • Removable table with 4 cup holders

Silvar

• Quilted furniture • Stainless steel hardware • Fire extinguisher • Sink with cooler • Porti-potti • Pull-out bed in bow • Color coordinated top • Stowaway boarding ladder • Flip seat storage box

Colors: Blue • Burgundy • Teal

824 & 820 LX 2 Options

• Furniture covers • Mooring cover • Aluminum top • Adjustable transom-max 35 H.P. (no extra cost)

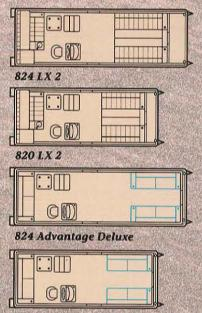
824 & 820 Advantage Deluxe Standards

Deluxe steering console with instrumentation and windshield
Binnacle controls * Helm seat * High pile marine carpeting * Anodized 1¼" railing * Bold accent striping * Horn
Running lights * Battery tray
Right-hand steering * XL50/50-year warranty treated floor * Etched pontoon tubes * 3 gates * Cup holders
22" tubes & 115 H.P. rating (820/75 H.P.) * Large rear couch * Flip-back storage box * AM/FM stereo-cassette with exterior antenna * Removable table * Deluxe top

Colors: Blue • Burgundy • Teal

824 & 820 Advantage Deluxe Options

2 large furniture units (820/2 small furniture units) • Color coordinated top • Bar • Furniture covers • Mooring cover • Aluminum top • Boarding ladder • Salt water package
• Adjustable transom-max. 35 H.P. (no extra cost) • Sony radio or weather band radio



820 Advantage Deluxe

Model	Pontoon Length	Pontoon Diameter	Deck Length	Deck Width	Support Channels	Maximum H.P.	Capacity lbs.	People Capacity
824 LX 2	24'	22"	22'6"	8'	15	115	2200	12
820 LX 2	20'	22"	18'6"	8'	13	75	1900	10
824 Advantage Deluxe	24'	22"	21'4"	8'	15	115	2500	12
820 Advantage Deluxe	20'	22" /	17'4"	8'	. 13	75	1900	10

Optional Playpen cover

821 Windsong Fishing Package

Windsong

A catchy "pon-tune"

With a cruising or fishing package and three different affordable lengths to choose from, the Windsong will have your whole family singing with joy.

824, 821 & 817 Windsong Standards

Steering console * High pile marine carpeting * Anodized 11//" railing
Bold accent striping * Running lights * Battery tray * XL50 floor
Etched pontoon tubes * 3 gates
High fence with striping * Surrey top
Captain's chair * 19" tubes & 55 H.P. rating (821/50; 817/40 H.P. rating)
2 cup holders

Colors: Blue • Burgundy • Teal

34

824, 821 & 817 Windsong Options

• Furniture covers • Mooring cover • Boarding ladder • Adjustable transom-max. H.P. 35 • Color coordinated top • Playpen cover (821 and 817)

824, 821 & 817 Windsong Fishing Package

• Bow rails • 2 removable bass seats • Live well • Rear bench seat • Rod holders • Table

824, 821 & 817 Windsong Cruising Package

 1 large rear bench seat • 2 front bench seats • Flip-back storage box
 Table

201			
			I.
<u>_</u>	<u> </u>	F	T
82 C	4 Windsong ruising Package		
ſ			
			Contraction of the second
82	21 Windsong	a san	
F			·
			A CONTRACT
82			A A
82			م م
	1 Windsong		

817 Windsong Cruising Package

Silvan

Model	Pontoon Length	Pontoon Diameter	Deck Length	Deck Width	Support Channels	Maximum H.P.	Capacity lbs.	People Capacity
824 Windsong	24'	19"	21'4"	8'	12	55	1800	10
821 Windsong	21'	19 ⁿ	17'4"	8'	10	50	1600	8
817 Windsong	17'	19"	13'4"	. 8'	8	40	1175	6



Fishing Advantage • Party Fish

One look at these boats and the fish know they're caught

SILVAN

These two quality catches define "a relaxing day of fishing" with their luxury, comfort, value and features.

824 & 820 Fishing Advantage Standards

• Large rear couch • Deluxe steering console with instrumentation and windshield • Binnacle controls • High pile marine carpeting • Bow rails • Anodized 1¼" railing • Bold accent striping • Running lights • Battery tray • Right-hand steering • XL50/50year warranty treated floor • Etched pontoon tubes • 3 gates • Surrey top • Horn • Dinette table • Captain's chair • Flip-back seat • 2 movable bass seats • 4 fishing seat positions • Live well with pump • Rod holders • Cup holders • 22" tubes & 115 H.P. rating (820/75 H.P. rating) • AM/FM stereo-cassette with exterior antenna Colors: Blue • Burgundy • Teal

SIDAH

Slinan

824 Fishing Advantage W/Optional Color To

STUAN

824 & 820 Fishing Advantage Options

• Front furniture set • Deluxe top • Furniture covers • Mooring cover • Aluminum top • Color coordinated top • Boarding ladder • Salt water package • Adjustable transom-max 35 H.P. (no extra cost)

824 & 820 Party Fish Standards

Standards
12-gallon built-in gas tank
Steering console with instrumentation and windshield • Binnacle controls • Helm seat • High pile carpeting
Anodized 1¼" railing • Bold accent striping • Horn • Running lights
XL50/50-year warranty treated floor
Etched pontoon tubes • 3 gates
Cup holders • Furniture arrangement on port side • 2 bass seats and 2 live wells (bow & aft) • 4 fishing seat positions • AM/FM stereo-cassette with exterior antenna • Color coordinated top • Storage compartment nated top • Storage compartment

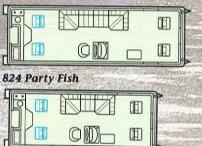
Colors: Blue • Burgundy • Teal

824 & 820 Party Fish Options

- Extra bass seats Mooring cover Furniture covers Salt water package Boarding Ladder

dĽ			
201		-	-
	jum -		





820 Party Fish

820 Fishing Advantage

NIVAN

Model	Pontoon Length	Pontoon Diameter	Deck Length	Deck Width	Support Channels	Maximum H.P.	Capacity lbs.	People Capacity
824 Fishing Advantage	24'	22"	21'4"	8'	15	115	2500	12
820 Fishing Advantage	20'	22"	17'4"	8'	13	75	1900	10
824 Party Fish	24'	22"	22'6"	8'	15	115	2500	12
820 Party Fish	20'	22"	18'6"	8'	13	75	1900	10



820 Party Fish

STILIAM

Party Fish live well

Paddle your way to a whole raft of fun

Paddle Boat Work out and relax in your new Sylvan Paddle Boat Specifications: Length 11' • Beam 78" • Approx. weight 210 lbs.





Raft

Specifications: Length of pontoons 10' • Diameter of pontoons 19" • Deck size 8' x 10' • Anchor ring 3" • Net weight 350 lbs. • Capacity 1000 lbs. Options: Swim rails • Ladder Colors: Blue • Gray

The best boats deserve the best warranty

Sylvan warrants each new fiberglass hull for a period of three (3) years, each new aluminum welded hull for a period of two (2) years, and each new riveted aluminum hull for a period of ten (10) years, from the date of purchase by the original purchaser (based on years of use, under normal recommended operating conditions) as described in the warranty folder. A copy of the Sylvan Limited Warranty is attached to each new Sylvan boat, or may be obtained from any Sylvan dealer or the Sylvan factory.

Choice.

That's what you get from Sylvan Marine. We have so many different models and styles to choose from, you'll have fun just deciding where to start.

Looking for a fishing boat? We ve got a full line of rugged aluminum boats loaded with great fishing features, from our exciting new Pro Selects to our economical Jon boats.

If a speedy fiberglass model Is what your heart desires, we offer everything from our sporty V170 to our newly redesigned, high-powered M188, plus our milling Space Ships and Space Decks.

Or, if you want to take your family for a relaxing cruise on a pontoon boat, your choices range from our cozy 817 Windsong to the magnificent luxury of our Special Editions. We even offer several hardtop models.

Sylvan boats are loaded with the features you really need, not what someone thinks you should have. Like tackle trays with watertight compartments built into the sides and top of the console. Live wells with our unique Intensive Fish Care Units (ICUs) and timers. Deep V hulls for one of the smoothest, driest rides you'll experience. Pontoons with sinks, coolers and Porti. Potties. And the list just keeps on going.

No matter what model you choose, you can be certain it's built Sylvan-tough Our aluminum boats are riveted, not welded, providing better stress-flex, greater strength, durability, and a lighter weight. Several layers of fiberglass and hand-laid woven roving help form the basis of our sturdy fiberglass hulls. Our pontoons are made with heavy-gauge aluminum, and the decks are made with XLSO plywood with a 50-year limited warranty.

While the construction may be rugged, on the inside you'll find plenty of comfort. The seats are upholstered in thick, high-quality vity! for long-lasting comfort, and there's extra seat bases so you can pick your favorite spot. You'll also find glenty of room to enjoy any activity on the water, whether it's hauling in a prize catch or stretching out with your family on a pontoon.

There's plenty of other amenities to help you enjoy your Sylvan boat. Tables, sofa beds, optional seating packages, plenty of storage room, sun decks, sleeper seats and so much morel You'll also appreciate the performance of your Sylvan boat. The deep % hull rake-back bow and five keels on our aluminum models provide a smooth day and stable ride in even the choppiest water. Our high-performance fiberglass hulls plane quickly and efficiently, and our ponto ons glide serenely and comfortably across the lake.

Our boats are also a good choice for a more practical reason-they're safe. Our stringent level flotation tests meet of exceed federal requirements. Each boat is leak tested. Most i mportant of all, we back them with some of the strongest warranties available today to assure you and your family peace of mind.

As an independent, familyowned company, our philosop hy is simple: we build quality boa ts at affordable prices for you and your family. We've been very successful with that philosoph y, as our boats have long been recognized by boating enthusiast s as some of the best around, both in superb quality and value.

With so many styles and models available from Sylvan to fill your boating needs, you're assured of making an excellent choice.




Power and Performance Working Together

Sylvan Marine is a boating industry leader because we work hard at building boats of uncompromising value and quality you can enjoy. We're independent and family-owned, and we don't want our name on a boat we don't have a personal stake in.

So we take great pride in seeing Mercury and Mariner motors on our boats. Well established as leaders in their own field, Mercury and Mariner have long set, and continue to set, the standards of performance, engineering and quality in boat motors.

Their complete lines offer something for everyone, and include outstanding features like electronic CD ignition, singlepoint variable-ratio oil injection, loop charging, Electronic Fuel Injection and smooth, quiet state-of-the-art carburetors.



And only Mercury and Mariner have a three-year limited corrosion look no further than Sylvan, failure warranty, one of the best in Mercury and Mariner. the business.



For the best names in boating,

Optional equipment is shown in some photographs used in this brochure. Please confirm standards and options with your dealer.

All warranty information is available from your Sylvan dealer or directly from Sylvan Marine. Please write for more information.

If you don't find the boat to fit your needs in this brochure, ask your dealer about the other fine boats from Sylvan Marine.

Note: In our continuing efforts to build the best quality boats at affordable prices, it may become necessary during the course of the year, to change specifications or materials used in construction. We reserve the right to make changes without prior notification.

Sylvan Marine Main P.O. Box 65 68143 Clunette Street New Paris, Indiana 46553 (219) 831-2950 Fax #: (219) 831-7012

Sylvan Marine South P.O. Box 1267 510 Calaway Church Road LaGrange, Georgia 30241 (404) 882-1438 Fax #: (404) 882-9562

Sylvan Marine West P.O. Box 219 1075 Wilco Road Stayton, Oregon 97383-0129 (503) 769-2996 Fax #: (503) 769-5835

Sylvan Marine North P.O. Box 129 Minong, Wisconsin 54859 (715) 466-5247 Fax #: (715) 466-5320





For the purchase of an in-depth video detailing the quality construction and features of your Sylvan boat, please contact the corporate office.